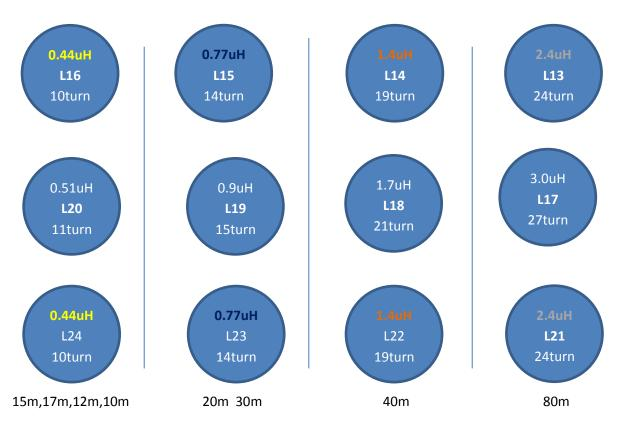
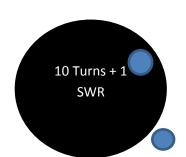
MCHF SDR. Number of Turns on Toroid's in LPF and SWR and uH value as listed in Schematic.

L13 to L24 are T37-2 (30 SWG is 0.315mm as recommended in Schematic)



NB Turns may need to be adjusted to reach the exact uH value as listed on the schematic Malcolm G4IHZ



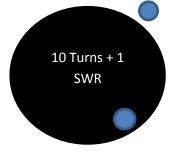
SWR toroid's

FT50-43 T2, T3

0.45mm wire

26SWG = 0.45720

Ten Turns + 1 single hairpin loop



Important Connection point inside or outside toroid

